

# **Missouri Melanoma Cancers**


2018-2022 stats and facts



7564 17003 Melanoma Survivors Total cases found Incidence rate by Race Death rate by Race \* Black\* Rate is suppressed Black 0.6 White 2.6 White 23.2

Incidence rate in Missouri with Melanoma per 100 thousand is

20.40



Missouri ranked **20**th in the

5-year relative survival rate is 89.20%

Stage\*\*% Distribution

76.6%

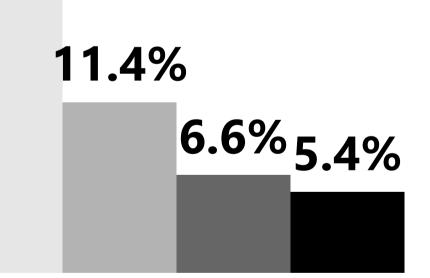


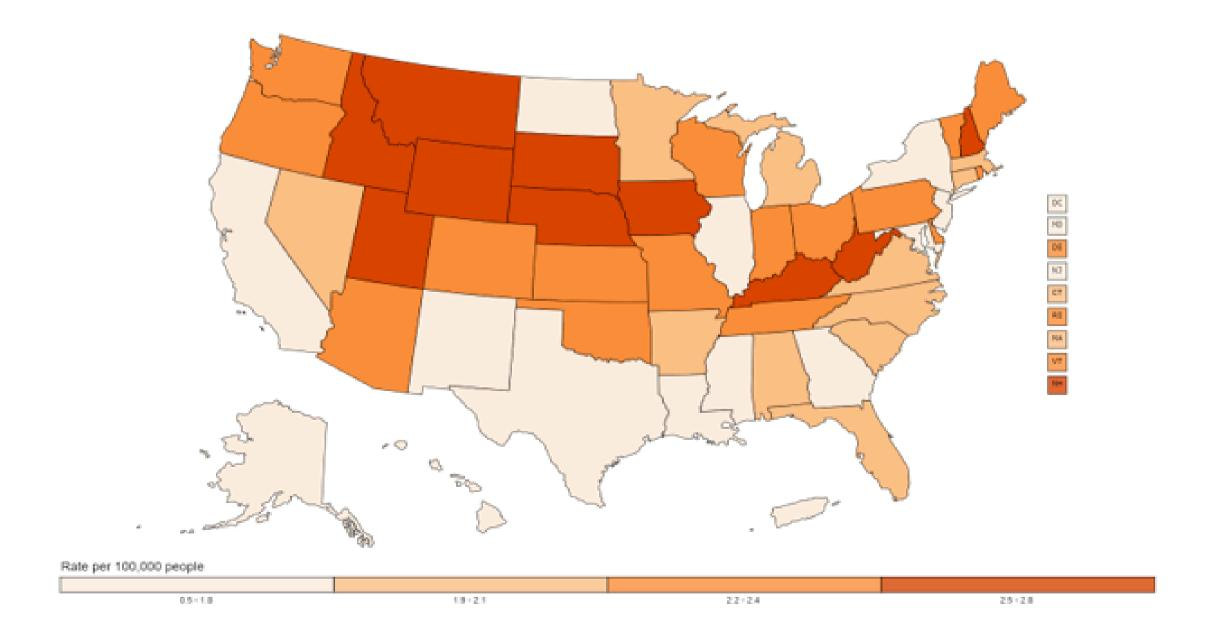
Screening\*\*\*\*



## death rate of Melanoma in the

US\*\*\*





Localized Regional Distant Unknown\*

Death rate in Missouri with Melanoma per 100 thousand is

2.3

Rates are per 100,000 and age-adjusted to the 2000 US Std Population (19 age groups- Census P25-1130) standard. \*\*Localized, Distant, Regional, and Unknown corresponds to malignant behavior \*\*\*Rate of cancer deaths in the United States, United States Cancer Statistics Data Visualization 2018-2022







### For more information, please visit:

### <u>cancerregistry.missouri.edu</u>

MCR is a collaborative partnership between the Missouri Department of Health and Senior Services (DHSS) and the University of Missouri funded by the Centers for Disease Control and Prevention's (CDC's) National Program of Cancer Registries (NPCR).